

Demographics



277,000

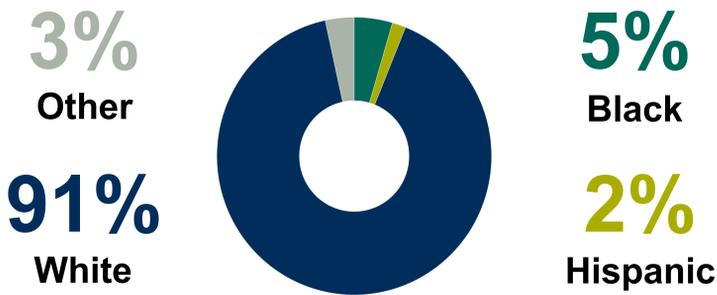
PK - 12th grade students



-1.9%

enrollment growth 2010 to 2015

PK - 12 Enrollment



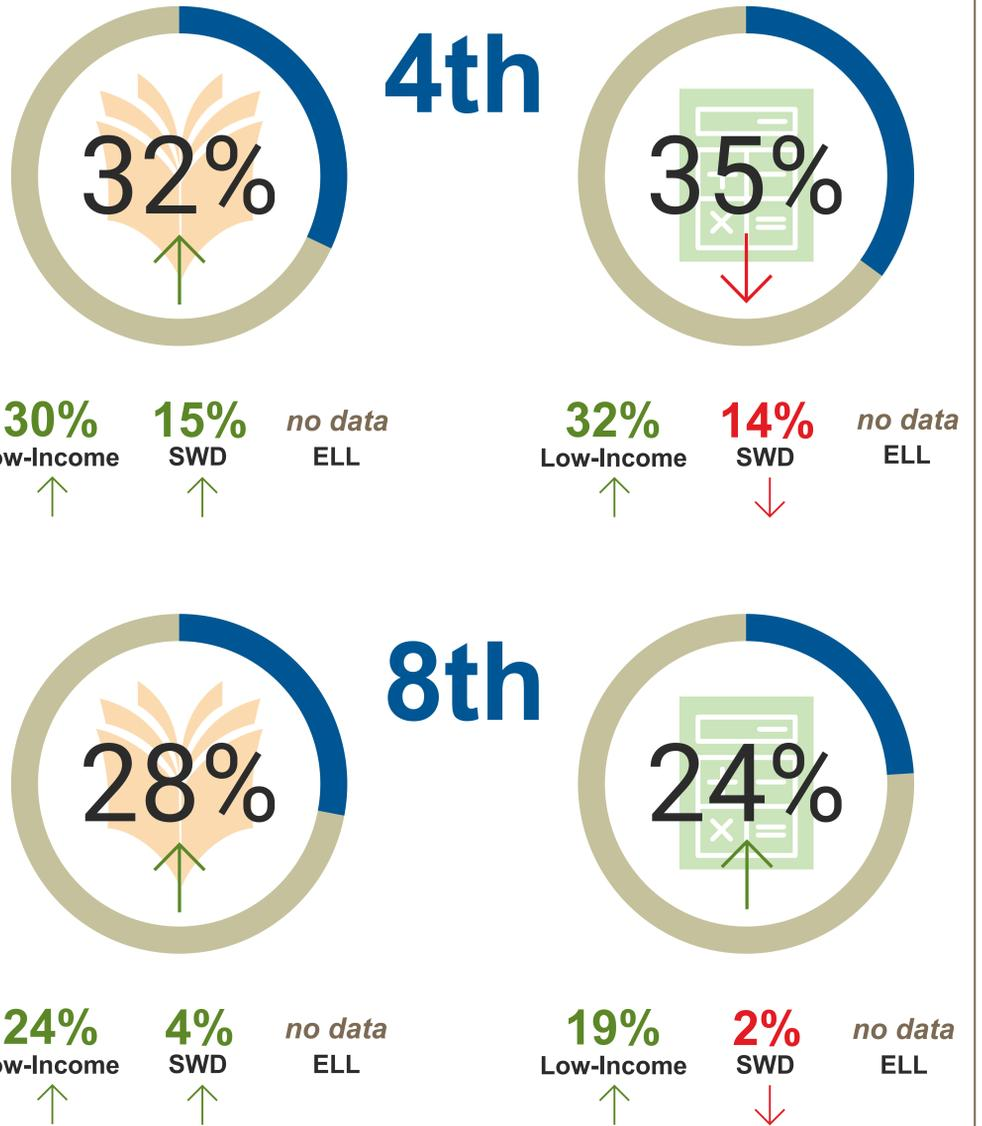
67.0%

of 4-year olds enrolled in publicly funded pre-K programs, including:

2.3% in Head Start **64.7%** in state pre-K

NAEP Reading & Math

Percentage of students scoring at or above Proficient



Arrows indicate direction of change of 0.1 or more in the percentages from 2013 to 2017. SWD = Students With Disabilities; ELL = English Language Learners

High School

high school graduation rate:



19% of students who took the ACT met **all 4** college-readiness benchmarks

including

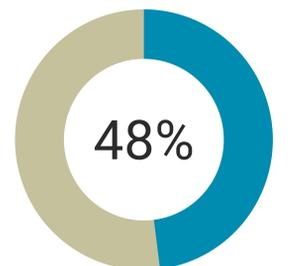


Percentage of students meeting **ACT STEM benchmark** **11%**

Beyond Secondary



portion of 4-year college students who graduated in 6 years or less



percentage of adults ages 25+ without a high school diploma

